

### The future of outdoor lighting comes from the inside.

Meet Lumca's first Urban-Cozy light, LIO. Sleek and stylish, its design pays tribute to the lights that transform our homes into oases. With LIO, the high-quality and aesthetic narrative of interior light fixtures is now brought to public spaces—with the performance and robustness operators require.









## Outdoor lighting never had this much quality.

UP TO 15 000 LUMENS LIO-L (LARGE)

UP TO 125 LUMENS / WATT DISTRIBUTIONS: I,II,III,IV,V


CCT: 3000K AND 4000K

CRI: 70-80

**DARK SKY COMPLIANT** 

CSA

IP66



LIO-L LF9 CF80 36

#### **OPTIONS**

#### HSS

HOUSE SIDE SHIELD (INTERNAL)

#### BTP

BUTTON TYPE PHOTOCELL

#### PER

TWIST LOCK PHOTOCELL RECEPTACLE (ANSI C136.41)

#### **RCD-DOF**

INTERNAL DIMONOFF LIGHT CONTROL SYSTEM C/W ANTENNA (SOFTWARE NOT INCLUDED)

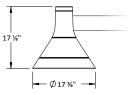
#### TRP7

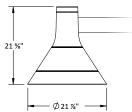
7 PINS TWIST LOCK PHOTOCELL RECEPTACLE (ANSI C136.41) C/W SHORTING CAP

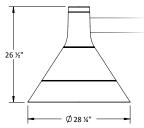
#### TRF

7 PINS TWIST LOCK PHOTOCELL RECEPTACLE (ANSI C136.41) C/W PHOTOCELL













#### Say hello to Cosmo, a revamped take on a popular classic in urban lighting.

Cosmo pays tribute to lanterns of by-gone eras with a modern twist. Add elegance and prestige to any city landscape.

UP TO 20 000 LUMENS
UP TO 110 LUMENS / WATT
DISTRIBUTIONS: I,II,III,IV,V
CCT: 3000K AND 4000K

CRI: 70-80

**DARK SKY COMPLIANT** 

IP66 CSA

#### **OPTIONS**

#### HSS

HOUSE SIDE SHIELD (INTERNAL)

#### BTP

BUTTON TYPE PHOTOCELL

#### PER

TWIST LOCK PHOTOCELL RECEPTACLE (ANSI C136.41)

#### RCD-DOF

INTERNAL DIMONOFF LIGHT CONTROL SYSTEM C/W ANTENNA (SOFTWARE NOT INCLUDED)

#### TDD7

7 PINS TWIST LOCK PHOTOCELL RECEPTACLE (ANSI C136.41) C/W SHORTING CAP

#### TRF

7 PINS TWIST LOCK PHOTOCELL RECEPTACLE (ANSI C136.41) C/W PHOTOCELL



Never compromise on city style.

Meet Citii, a sleek new line of LED lights that blend in harmoniously in any contemporary urban design. A touch of muted luxury that goes a long way.





UP TO 20 000 LUMENS
UP TO 110 LUMENS / WATT
DISTRIBUTIONS: I,II,III,IV,V
CCT: 3000K AND 4000K

CRI: 70-80

**DARK SKY COMPLIANT** 

IP66 CSA

#### OPTIONS

#### HSS

HOUSE SIDE SHIELD (INTERNAL)

#### BTP

**BUTTON TYPE PHOTOCELL** 

#### PER

TWIST LOCK PHOTOCELL RECEPTACLE (ANSI C136.41)

#### RCD-DOF

INTERNAL DIMONOFF LIGHT CONTROL SYSTEM C/W ANTENNA (SOFTWARE NOT INCLUDED)

#### TRP7

7 PINS TWIST LOCK PHOTOCELL RECEPTACLE (ANSI C136.41) C/W SHORTING CAP

#### TRP

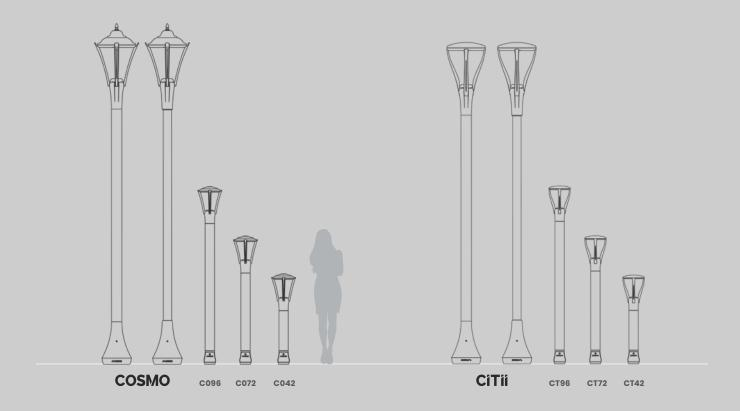
7 PINS TWIST LOCK PHOTOCELL RECEPTACLE (ANSI C136.41) C/W PHOTOCELL











# AESTHETIC POLES AND BASES

#### Bollards

UP TO 4 000 LUMENS / WATT

DISTRIBUTIONS: I,II,III,IV,V

VOLTAGE: 120, 208, 240, 277, 347, 480

WATTAGE LED: 20-40W DARK SKY COMPLIANT

IP66

#### **OPTIONS**

HSS

HOUSE SIDE SHIELD (INTERNAL)

ВТР

**BUTTON TYPE PHOTOCELL** 





**AURA** 

# Aura: Outdoor LED lighting that masters each moment.

Aura is a new generation of outdoor lighting solutions for cities that defies convention. Imagine being able to take advantage of the design flexibility, energy savings and lifespan of LED lights—all while offering the warm ambience of traditional lighting. That is the breakthrough with AURA.

Never compromise on look—or performance.









**UP TO 10 000 LUMENS UP TO 110 LUMENS / WATT DISTRIBUTIONS: I,II,III,IV,V AND 90-DEGREE BEAM ANGLE CCT: 3000K AND 4000K CRI:80** 

IP66

CSA

#### **OPTIONS**

HOUSE SIDE SHIELD (INTERNAL)

#### RCD-DOF:

INTERNAL DIMONOFF LIGHT CONTROL SYSTEM C/W ANTENNA (SOFTWARE NOT INCLUDED)

#### MOD-DOF:

INTERNAL DIMONOFF RGBW LIGHT CONTROL SYSTEM C/W ANTENNA

#### TRP7:

7 PINS TWIST LOCK PHOTOCELL RECEPTACLE (ANSI C136.41) C/W SHORTING CAP

#### Configurations






#### Lens diameter















#### **RGBW**

**UP TO 3000 LUMENS \*** 

**UP TO 100 LUMENS / WATT \*** 

**DISTRIBUTIONS: V** 

3000K and 4000K

**CRI: 80** 

IP66

CSA

\* Performance based on white spectrum only; CCT 3000K and 4000K



# Multiple possibilities Limitless creativity.

Bases



WRAP-AROUND BASE COVER

BURIED BASE

#### Bollards

UP TO 6 000 LUMENS / WATT
DISTRIBUTIONS: I,II,III,IV,V
AND 90-DEGREE BEAM ANGLE

CCT: 3000K AND 4000K

CRI: 80 IP66 CSA

#### **OPTIONS**



