



ERE'S

Bo

R&D. AND HERE'S LUMCA R&D.

- With an innovation-driven culture and commitment to high performance, we ensure that the quality of our products surpasses industry standards. From our designs to the materials we use to our manufacturing
- processes, Lumca provides crave-worthy lighting products for large-
- scale projects and prestigious clients in North and Central America.



The future of outdoor lighting comes from the inside.

Meet Lumca's first Urban-Cozy light, LIO. Sleek and stylish, its design pays tribute to the lights that transform our homes into oases. With LIO, the high-quality and aesthetic narrative of interior light fixtures is now brought to public spaces with the performance and robustness operators require.







Outdoor lighting never had this much quality.

UP TO 15 000 LUMENS LIO-L (LARGE) UP TO 125 LUMENS / WATT DISTRIBUTIONS: I, II, III, IV, V CCT: 3000K AND 4000K CRI: 70-80 DARK SKY COMPLIANT IP66



LIO-L LF9 CF80 36

OPTIONS

HSS HOUSE SIDE SHIELD (INTERNAL)

BTP BUTTON TYPE PHOTOCELL

PER

TWIST LOCK PHOTOCELL RECEPTACLE (ANSI C136.41)

RCD-DOF

INTERNAL DIMONOFF LIGHT CONTROL SYSTEM C/W ANTENNA (SOFTWARE NOT INCLUDED)

TRP7

7 PINS TWIST LOCK PHOTOCELL RECEPTACLE (ANSI C136.41) C/W SHORTING CAP

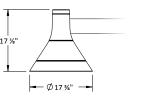
TRP

7 PINS TWIST LOCK PHOTOCELL RECEPTACLE (ANSI C136.41) C/W PHOTOCELL

AVAILABLE DIMENSION OPTIONS

lio-s (small) UP TO 10 000 LUMENS

LIO-M (MEDIUM) UP TO 15 000 LUMENS

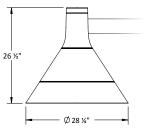






LIO-L (LARGE) UP TO 15 000 LUMENS







Say hello to Cosmo, a revamped take on a popular classic in urban lighting.

Cosmo pays tribute to lanterns of by-gone eras with a modern twist. Add elegance and prestige to any city landscape.

UP TO 20 000 LUMENS UP TO 110 LUMENS / WATT DISTRIBUTIONS: I,II,III,IV,V CCT: 3000K AND 4000K CRI: 70-80 DARK SKY COMPLIANT IP66

OPTIONS

HSS HOUSE SIDE SHIELD (INTERNAL)

BTP BUTTON TYPE PHOTOCELL

PER

TWIST LOCK PHOTOCELL RECEPTACLE (ANSI C136.41)

RCD-DOF

INTERNAL DIMONOFF LIGHT CONTROL SYSTEM C/W ANTENNA (SOFTWARE NOT INCLUDED)

TRP7

7 PINS TWIST LOCK PHOTOCELL RECEPTACLE (ANSI C136.41) C/W SHORTING CAP

TRP

7 PINS TWIST LOCK PHOTOCELL RECEPTACLE (ANSI C136.41) C/W PHOTOCELL

CiTii

Never compromise on city style.

Meet Citii, a sleek new line of LED lights that blend in harmoniously in any contemporary urban design. A touch of muted luxury that goes a long way.



PR8276 (2 ARMS)

UP TO 20 000 LUMENS UP TO 110 LUMENS / WATT DISTRIBUTIONS: I,II,III,IV,V CCT: 3000K AND 4000K CRI: 70-80 DARK SKY COMPLIANT IP66

OPTIONS

HSS HOUSE SIDE SHIELD (INTERNAL)

BTP BUTTON TYPE PHOTOCELL

PER TWIST LOCK PHOTOCELL RECEPTACLE (ANSI C136.41)

RCD-DOF INTERNAL DIMONOFF LIGHT CONTROL SYSTEM C/W ANTENNA (SOFTWARE NOT INCLUDED)

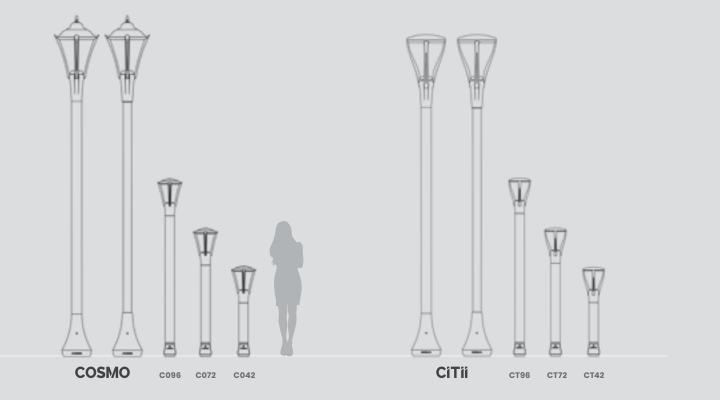
TRP7 7 PINS TWIST LOCK PHOTOCELL RECEPTACLE

(ANSI C136.41) C/W SHORTING CAP

7 PINS TWIST LOCK PHOTOCELL RECEPTACLE (ANSI C136.41) C/W PHOTOCELL







AND BASES

Bollards

UP TO 4 000 LUMENS UP TO 100 LUMENS / WATT DISTRIBUTIONS: I, II, III, IV, V VOLTAGE: 120, 208, 240, 277, 347, 480 WATTAGE LED: 20-40W **DARK SKY COMPLIANT** IP66

OPTIONS

HSS HOUSE SIDE SHIELD (INTERNAL)

BTP **BUTTON TYPE PHOTOCELL**







AURA

Aura: Outdoor LED lighting that masters each moment.

Aura is a new generation of outdoor lighting solutions for cities that defies convention. Imagine being able to take advantage of the design flexibility, energy savings and lifespan of LED lights—all while offering the warm ambience of traditional lighting. That is the breakthrough with AURA. Never compromise on look—or performance.







UP TO 10 000 LUMENS UP TO 110 LUMENS / WATT DISTRIBUTIONS: 1,11,111,1V,V AND 90-DEGREE BEAM ANGLE CCT: 3000K AND 4000K CRI:80 IP66

OPTIONS

HSS: HOUSE SIDE SHIELD (INTERNAL)

RCD-DOF:


INTERNAL DIMONOFF LIGHT CONTROL SYSTEM C/W ANTENNA (SOFTWARE NOT INCLUDED)

MOD-DOF:

INTERNAL DIMONOFF RGBW LIGHT CONTROL SYSTEM C/W ANTENNA

TRP7:

7 PINS TWIST LOCK PHOTOCELL RECEPTACLE (ANSI C136.41) C/W SHORTING CAP



Configurations



CLASSIC AU-C6 AU-C8



STANDARD POLE


AVAILABLE WITH THESE CONFIGURATIONS:



RAIL POLE


AVAILABLE WITH THESE CONFIGURATIONS:

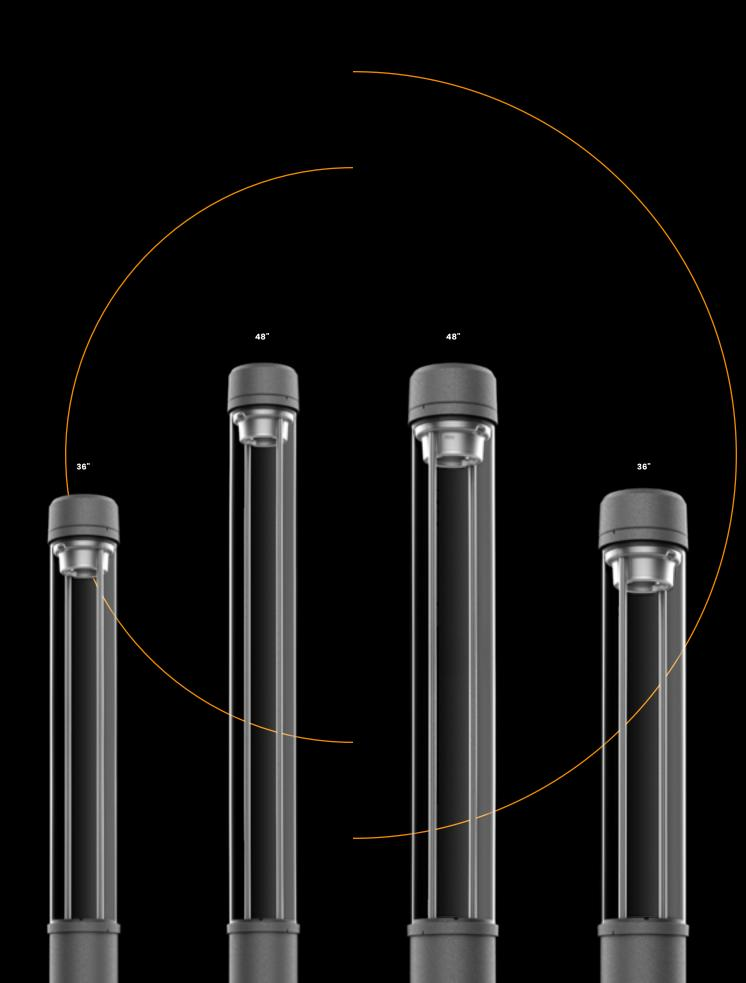




Lens diameter














RGBW

UP TO 3000 LUMENS * UP TO 100 LUMENS / WATT * DISTRIBUTIONS: V 3000K and 4000K CRI: 80 IP66

 * Performance based on white spectrum only; CCT 3000K and 4000K



Multiple possibilities. Limitless creativity.





WRAP-AROUND BASE COVER

BURIED BASE



Bollards

UP TO 6 000 LUMENS UP TO 110 LUMENS / WATT DISTRIBUTIONS: I,II,III,IV,V AND 90-DEGREE BEAM ANGLE CCT: 3000K AND 4000K CRI: 80 IP66

OPTIONS

RCD-DOF:

INTERNAL DIMONOFF LIGHT CONTROL SYSTEM C/W ANTENNA (SOFTWARE NOT INCLUDED)

MOD-DOF:

INTERNAL DIMONOFF RGBW LIGHT CONTROL SYSTEM C/W ANTENNA





